ONEUSG RELEASE 6.22

Time and Absence Web Clock Changes



UPDATE TIMEFRAME

- Update will take place April 9
- OneUSG Connect will be down beginning Friday, April 9
 at 11:15pm until Sunday, April 11 at 7:00am
- Employee Self Service (ESS) and Manager Self Service (MSS) will be unavailable
 - Ability to download W2's will also be unavailable
- Timeclocks and Benefits will be available



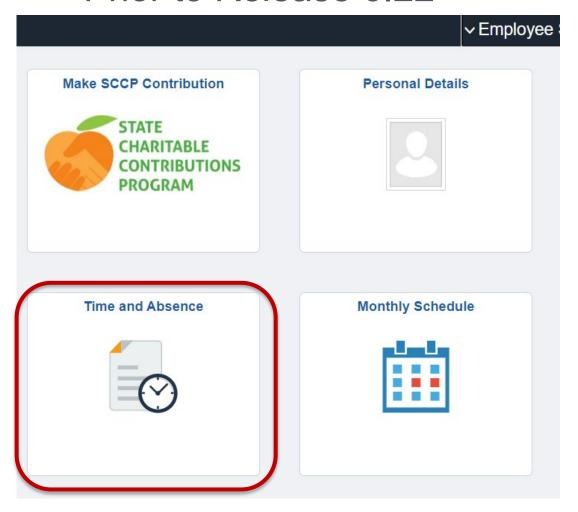
OVERVIEW OF CHANGES

- Updated Tiles
- Updated Web Clock Functionality
- Updated Layouts

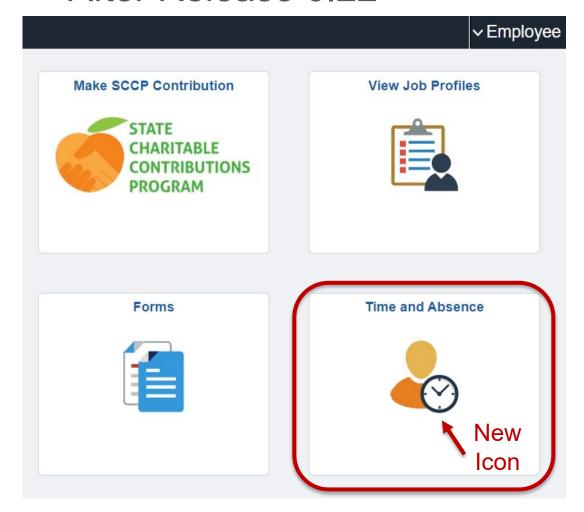


UPDATED TIME & ABSENCE TILE ICON

Prior to Release 6.22

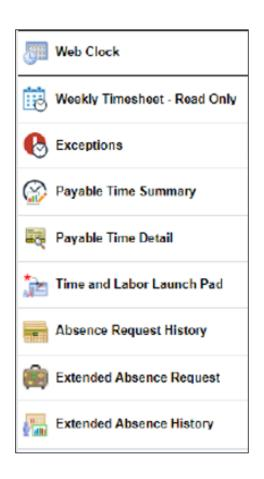


• After Release 6.22

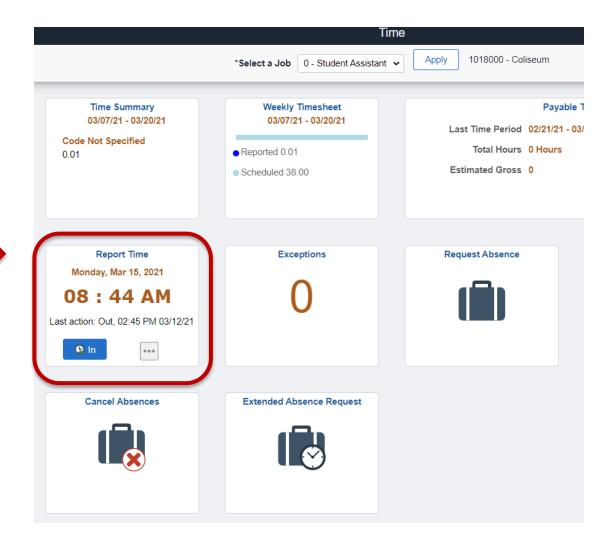


WEB CLOCK LAYOUT

Prior to Release 6.22

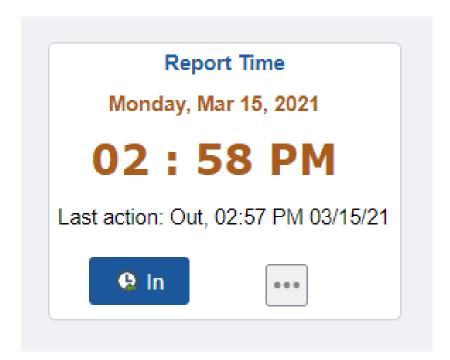


After Release 6.22



WEB CLOCK FUNCTIONALITY

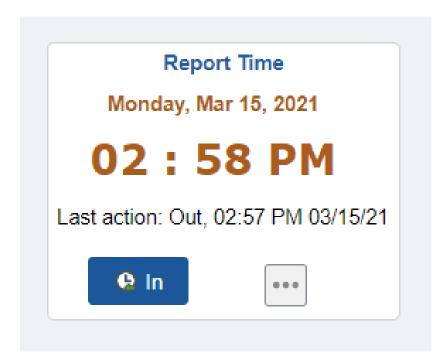
- The last action entered by employee will be displayed
- System assumes the next action in the blue button
- Employee can change next action by selecting the ellipsis icon
- Click blue button to record punch





WEB CLOCK FUNCTIONALITY

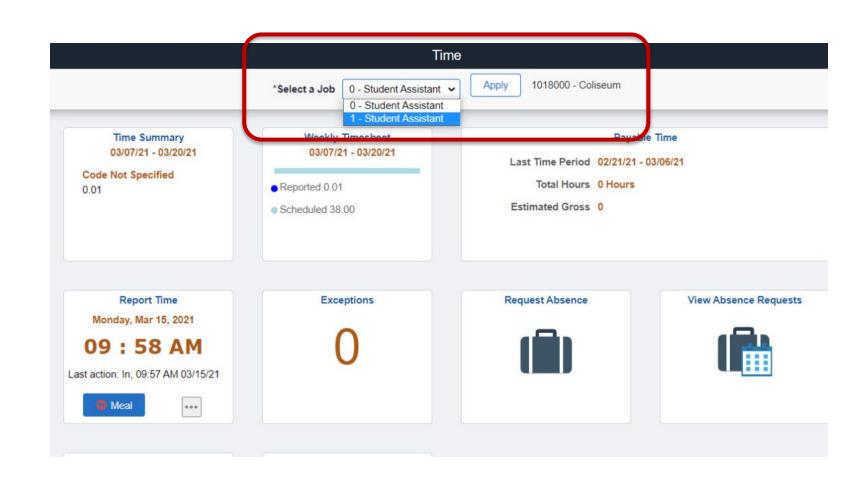
- Punch Actions:
 - Reporting to Work = In
 - Leaving Work = Out
 - Leaving for Meal Break = Meal
 - Returning from Meal Break = In
- If blue button does not indicate correct punch type, click the ellipsis icon to select the correct punch





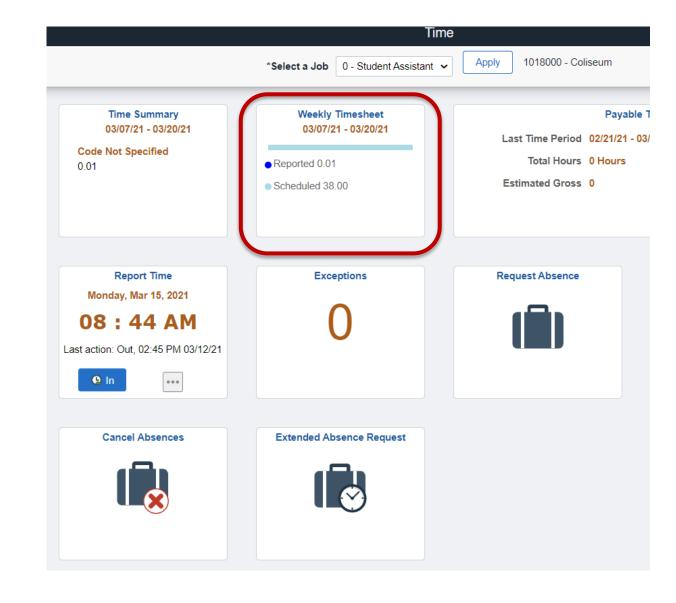
MULTIPLE JOBS ON CAMPUS

- Employee must select the appropriate job
- Click Apply
- Job description is located to the right of the Apply button



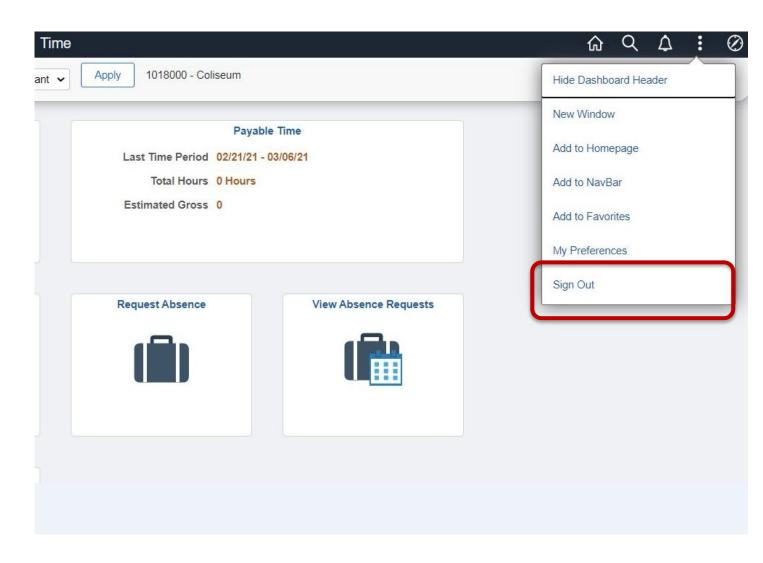
VIEW WEEKLY TIMESHEET

 The weekly timesheet can be viewed by selecting the Weekly Timesheet tile



SIGN OUT

 Be sure to sign out of the application once you enter your punch



QUESTIONS?

CONTACT YOUR SUPERVISOR OR CAREER SERVICES

